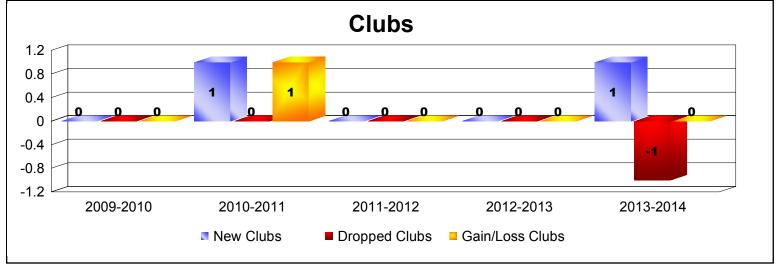
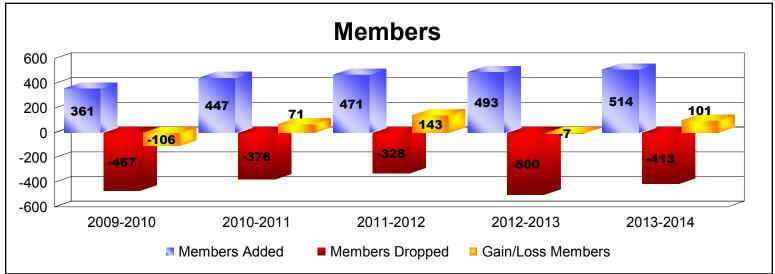
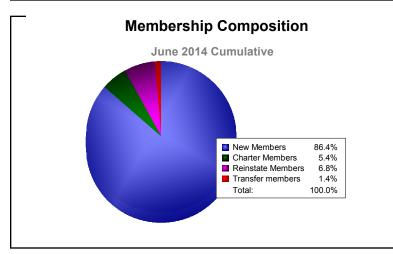
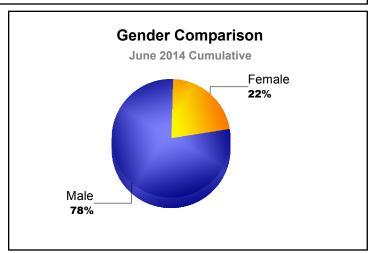
District 300D1 As of June 2014 Cumulative

Year	New Clubs	Dropped Clubs	Gain/ Loss Clubs	New Members	Charter Members	Reinstate Members	Transfer Members	Total Member Added	Total Members Dropped	Gain/ Loss Members
2009-2010	0	0	0	319	0	37	5	361	-467	-106
2010-2011	1	0	1	367	41	28	11	447	-376	71
2011-2012	0	0	0	424	0	41	6	471	-328	143
2012-2013	0	0	0	441	1	40	11	493	-500	-7
2013-2014	1	-1	0	444	28	35	7	514	-413	101
Average	0	0	0	399	14	36	8	457	-417	40









MBR0065 Page 1 of 1 9/2/2014 12:30:09PM